MAJ INVEST HOLDING A/S ANNUAL REPORT 2020

MAJ INVEST



CONTENTS

STATEMENT BY MANAGEMENT

INDEPENDENT AUDITOR'S REPORT

MANAGEMENT'S REVIEW	
COMPANY INFORMATION	
FINANCIAL HIGHLIGHTS - GROUP	
HIGHLIGHTS AND MAJOR EVENTS	
BUSINESS DEVELOPMENT	
MANAGEMENT AND OWNERSHIP ETC.	1
FINANCIAL REVIEW	1
EXECUTIVE FUNCTIONS AND DIRECTORSHIPS	1
FINANCIAL STATEMENTS	
INCOME STATEMENT AND STATEMENT OF COMPREHENSIVE INCOME	2
BALANCE SHEET	2
STATEMENT OF CAPITAL - GROUP	2
STATEMENT OF CAPITAL - PARENT	2
NOTES	2
STATEMENTS	

50

MANAGEMENT'S REVIEW

COMPANY INFORMATION

MAJ INVEST HOLDING A/S

Gammeltorv 18 DK-1457 Copenhagen K

Phone +45 33 38 73 00 Telefax +45 33 38 73 10

CVR no. 28 29 54 80 Registered office: Copenhagen majinvest.com

AUDITORS

EY Godkendt Revisionspartnerselskab Dirch Passers Allé 36 DK-2000 Frederiksberg **BOARD OF DIRECTORS**

Tommy Pedersen, chairman

Nils Bernstein

Maria Helene Hjorth

Jørgen Tang-Jensen

Tomas Munksgard Hoff (elected by staff)

Søren Krag Jacobsen (elected by staff)

Anders Møller Olesen (elected by staff)

EXECUTIVE BOARD

Jeppe Christiansen

Erik Holm

Henrik Parkhøi

FINANCIAL HIGHLIGHTS - GROUP

INCOME STATEMENT

DKK thousand	2020	2019	2018	2017	2016
Total gross income	368,154	400,150	340,629	467,530	449,193
- Net interest and fee income	357,852	333,944	342,357	406,316	423,517
- Market value and currency translation adjustments	(65)	56,374	(11,427)	45,456	14,509
- Other operating income	10,367	9,832	9,698	15,757	11,167
Staff costs and administrative expenses	(218,664)	(215,062)	(212,039)	(208,994)	(208,492)
Profit before tax	142,560	166,288	115,046	245,222	233,469

BALANCE SHEET

Shareholders' equity	382,941	368,808	418,455	424,201	515,746
Total assets	712,957	637,137	665,740	691,600	798,370

RATIOS AND KEY FIGURES

Return on equity before tax	37.9%	42.2%	27.3%	52.2%	53.4%
Cost/income ratio	1.64	1.74	1.53	2.13	2.08
Cost in per cent of income	61.1%	57.4%	65.5%	46.9%	48.0%
Tier 1 capital ratio	23.0%	21.4%	33.0%	31.1%	28.8%
Capital ratio	23.0%	21.4%	33.0%	31.1%	28.8%
Own funds in relation to minimum capital requirements	2.9	2.7	4.1	3.9	3.6

Ratios and key figures were drawn up in accordance with the definitions of the Danish Financial Supervisory Authority (FSA).

HIGHLIGHTS AND MAJOR EVENTS

FINANCIAL YEAR 2020

The group's financial results 2020 were satisfactory and on level with the original expectations. The highlights are as follows:

- Profit before tax was DKK 142.6 million, corresponding to a return on average equity of 37.9 per cent. Profit after tax was DKK 110.3 million. In 2019, profit before tax was DKK 166.3 million and profit after tax DKK 132.9 million.
- Own funds as well as the capital ratio increased slightly in 2020. Thanks to own funds of DKK 264.0 million and a capital ratio of 23.0 per cent at year-end 2020, the group is well capitalised.
- Maj Invest Asset Management has continued its previous years' international growth and has entered into ten new portfolio management agreements with international investors. Assets under management on behalf of international investors now represent half of total assets under management.
- Investeringsforeningen Maj Invest (mutual fund), which is advised by Maj Invest Asset Management, established a fund investing in green bonds. This is the first mutual fund in Denmark exclusively investing in green bonds.
- In 2020, Maj Invest Equity has provided advisory services to Maj Invest Equity 5 K/S on the acquisition of the design company ferm LIVING with a distribution network in more than 60 countries. In addition, Maj Invest Equity has provided advisory services on the acquisition of Jakobsens; an add-on acquisition to the portfolio company Good Food Group A/S.
- Maj Invest Equity International secured additional investment commitments of USD 9 million to the third fund investing within microfinancing and financial inclusion. Maj Invest Equity International has provided advisory services to the fund on its first investment in SAVE Solutions in India.
- Maj Bank once again saw an increase in the number of clients; however, a bit lower than expected due to COVID-19.



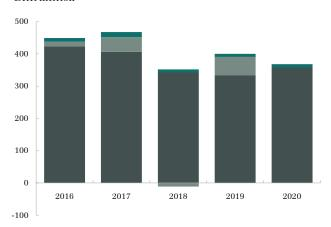
BUSINESS DEVELOPMENT

QUICK FACTS 2020 - THE MAJ INVEST GROUP The Maj Invest group is a Danish financial group with international activities.

- 107 employees (average) in four countries.
- DKK 94 billion in assets under management, including assets in Maj Bank.
- A global and diversified client base.
- Asset management and advisory services on listed securities.
- Investment advisory services to the mutual fund Investeringsforeningen Maj Invest with approx. 42,000 investors and total assets of DKK 24 billion.
- Advisory services to five private equity funds of which two primarily invest in companies in Denmark and three invest within microfinancing and financial inclusion.
- Advisory services provided to retail clients in Maj Bank on savings and investments.

TREND IN GROSS REVENUE





■ Net interest and fee income ■ Other operating income ■ Market value and currency translation adjustments

MILESTONES

2005

Establishment of Fondsmæglerselskabet Maj Invest A/S. Investeringsforeningen Maj Invest (mutual fund) and first Danish private equity fund launched.

2008

Investeringsforeningen Maj Invest (mutual fund) receives first Morningstar rating.

2010

Establishment of first private equity fund within microfinancing.

2011

Private equity fund Maj Invest Equity 4 estab-

2013

The mutual fund Maj Invest Funds (Luxembourg) established.

2014

Establishment of representative office in London and of Maj Invest South America, Peru.

Launch of Maj Bank and establishment of additional private equity fund within microfinancing.

2016

Private equity fund Maj Invest Equity 5 established.

Registration in the US (SEC) and with the authorities in Canada.

Establishment of company in India with focus on microfinancing.

Establishment of two investment funds in the US based on value equities. Establishment of third private equity fund within microfinancing.

2020

Establishment of the fund Grønne Obligationer (green bonds) in Investeringsforeningen Maj Invest (mutual fund).

MAJ INVEST ASSET MANAGEMENT

Maj Invest Asset Management provides advisory services on portfolio and investment decisions and asset management of listed products. Products are offered both as discretionary portfolio management agreements

and through 14 funds of Investeringsforeningen Maj Invest (mutual fund) to which the group acts as investment advisor. Products are distributed through distribution agreements in relation to Investeringsforeningen Maj Invest, among other things.

In recent years we have been working on an international strategy to distribute our value equity product internationally by entering into discretionary agreements with investors directly as well as through Maj Invest Funds, which is an internationally based mutual fund primarily focusing on European clients, and two investment funds in the US.

2020 has been characterised by large movements in the financial markets due to the uncertainty presented by COVID-19. International investors have continued previous years' interest, and especially the fourth quarter has seen a very large inflow. In 2020, ten new portfolio management agreements were entered into with international investors. They now own half of assets under management.

INVESTERINGSFORENINGEN MAJ INVEST (MUTUAL FUND)

Maj Invest Asset Management acts as investment advisor

$NEW\ MUTUAL\ FUND:\ MAJ\ INVEST\ GRØNNE\ OBLIGATIONER\ (GREEN\ BONDS)$

In the middle of June 2020, the mutual fund Investeringsforeningen Maj Invest launched a new fund, Maj Invest Grønne Obligationer (green bonds), in both listed retail and wholesale unit classes. The mutual fund invests exclusively in green bonds and is the first green fixed income mutual fund in Denmark. Investors in Maj Invest Grønne Obligationer take part in the financing of a number of green projects that in different ways help achieve one or more of the UN's Sustainable Development Goals. At the same time, the expectation is that the long-term investor with this strategy can achieve a return on level with or higher than a broad portfolio of global bonds.

A green bond is defined as a bond that exclusively finances green projects with clear environmental advantages, including projects within renewable energy, clean transportation or adaptation to climate changes.

The mutual fund primarily invests in green government and corporate bonds. Once the supply of green mortgage bonds increases, these will make up a larger part of the portfolio.

The requirements for the profile in the other Maj Invest mutual funds have been sharpened, making it easier for investors to invest in green solutions and future technologies. For example, the mutual funds Vækstaktier (global growth equities), Value Aktier SRI+ (global value equities) and Global Sundhed (global health equities) all exclude investments in fossil fuels and tobacco.

to Investeringsforeningen Maj Invest, which consists of 14 funds and has been offered to both private and professional investors for 15 years. The total number of investors developed positively in 2020 and increased by 5 per cent to just under 42,000. Assets under management were more or less the same as a result of payment of dividends and market fluctuations as a consequence of the COVID-19 crisis. Total assets under management were DKK 24 billion at year-end 2020.

In 2020, the mutual funds Maj Invest Global Sundhed (global health equities) and Maj Invest Vækstaktier (global growth equities) held the number one and two spots as the best listed mutual funds in Denmark within global equites with returns of 41 and 26 per cent, respectively. For three calendar years, these funds are ranked numbers 2 and 1, respectively.

MAJ INVEST EQUITY

Maj Invest Equity is among the largest private equity ad-

visors in the small and medium-sized enterprise segment in Denmark. Maj Invest Equity currently advises two funds. Focus in the first half of 2020 has been on developing the portfolio companies and navigating them through the effects of COVID-19 in the best possible way.

Maj Invest Equity 4 K/S is fully invested and has five remaining companies in the portfolio.

In 2020, Maj Invest Equity provided Maj Invest Equity 5 K/S advisory services on the acquisition of the design company ferm LIVING with a distribution network in more than 60 countries and focus on online sales and stores, and on the acquisition of Jakobsens; an add-on acquisition to the portfolio company Good Food Group A/S.

Maj Invest Equity 5 K/S is still in its investment period, has so far invested in nine portfolio companies and has completed a successful exit.

INVESTMENT STRATEGY

The investment strategy for Maj Invest Equity 5 K/S is to invest in small and medium-sized Danish enterprises with a value of DKK 225-450 million (EUR 30-60 million). Investments are made in companies that have value creation potential in the areas of service, brands, manufacturing and food. The portfolio companies need to occupy a strong market position or have the potential to carve out a strategic position in a growing market.

Maj Invest Equity 5 K/S usually takes a leading role in the investment, but differs from other private equity funds in that it applies a flexible ownership model that invests in both minority and majority shareholdings. This is done with an active and dynamic partnership philosophy in collaboration with the other shareholders, management and business partners. Focus is on thoroughly aligning expectations with those of our investment partners. This is done by proposing transparent plans, aims and ambitions as well as setting out plans for the most important measures to be implemented during the fund's ownership. Companies must be focused on skills that generate a competitive advantage in the market. Owners and management have to agree on a robust and well-thought-out strategy and business plan. Companies seeking growth, new capital and fresh skills are typical investment opportunities for Maj Invest Equity 5 K/S.

Value creation is based on a long-term operational and strategic increase in value through permanent improvements and innovation. Added to this is the opportunity for targeted organic growth and growth through acquisitions. Long-term ownership, supported by experienced and capable managers and business partners who are able to contribute to business improvements for these companies, also forms part of the value creation strategy. These partners will usually undertake roles on the board of the companies, but will also contribute with co-investment. An important prerequisite when investing in a company is that management itself invests in the business. This ensures the best possible convergence of interests between Maj Invest Equity 5 K/S and management.

GOOD START FOR THE NEWEST FUND, MAJ INVEST FINANCIAL INCLUSION FUND III K/S In December 2019, Maj Invest Equity International started advising the newly established fund, Maj Invest Financial Inclusion Fund III K/S, which is the third fund within microfinancing.

The fund was welcomed by investors and achieved first commitments of USD 116 million at the time of establishment. In April 2020, further commitments of USD 9 million were confirmed, and more investments are expected in the period to come.

In 2020, Maj Invest Equity International advised on the first investment in Maj Invest Financial Inclusion Fund III K/S, SAVE Solutions in India.

SAVE Solutions is a profitable and fast-growing Indian company, distributing financial services to more than 14 million clients in relatively remote areas of India. Distribution is based on fintech and a digital network. The business model is based on payment per transaction, and distribution takes place on behalf of large Indian banks that hereby gain access to a group of clients living in areas in which it would be too costly for the banks to build their own distribution networks and set up branches. SAVE Solutions has more than 8,000 business partners acting as representatives for the company, giving clients access to do their banking business. Typically, these business partners are local entrepreneurs who are already represented in a local area.



The Maj Invest Financial Inclusion team

As part of the Maj Invest group, Maj Invest Equity works on the basis of the same criteria as the UN's Principles for Responsible Investment (UN PRI) in the areas of human rights, labour rights, environment and anti-corruption, among other things.

MAJ INVEST EQUITY INTERNATIONAL

For more than 11 years, Maj Invest Equity International has provided investment advisory services within microfinancing and financial inclusion. Maj Invest Equity International advises three private equity funds with similar investment strategies (financial-first impact investing).

Investments are made in financial institutions and banks providing financial services such as loans, savings accounts, insurance and payment transfers, among other things, to the poorest parts of the population in selected countries in Latin America, Africa and Asia, with a focus on India.

Environmental, social and governance impact, also referred to as ESG impact, is the positive effect from the investments in such financial institutions on clients and the surrounding society. In addition, the investments contribute to a number of the UN's Sustainable Development Goals. As far as ESG impact is concerned, the funds primarily focus on social impact (S), but also on environmental impact (E), including reduction of and adaptation to climate changes, and governance impact (G).

To assist the team in Denmark, the subsidiaries in Peru and India have six employees.

Maj Invest Equity International acts as advisor to two funds with investments in Vietnam and Indonesia. No new investments will be made, but in 2020 Maj Invest Equity International has provided advisory services on the sale of two portfolio companies in Vietnam.

MAJ BANK

Maj Bank provides investment advisory services to clients and offers accounts and custody accounts for savings and investment purposes. Maj Bank is a niche bank providing advisory services to clients as a supplement to their everyday bank business.

The COVID-19 situation in Denmark and abroad has impacted the year, resulting in large fluctuations in the stock markets which again have affected the value of assets and thus company earnings. The development in the number of clients and assets were not quite as expected as a consequence of the development in the financial markets, among other things.

RESEARCH AND DEVELOPMENT ACTIVITIES

The group has not had any research activities; however, during financial year 2020 the group has, together with external suppliers, further developed the IT knowledge platform Maj World that is used in Maj Bank A/S.

MANAGEMENT AND OWNERSHIP ETC.

Maj Invest Holding A/S is the parent company of the Maj Invest group. Fondsmæglerselskabet Maj Invest A/S and Maj Invest Equity A/S carry out a sizeable portion of its activities. The Maj Invest group also consists of Maj Bank A/S and a variety of management companies related to the group's activities in the Maj Invest Equity business area.

MANAGEMENT

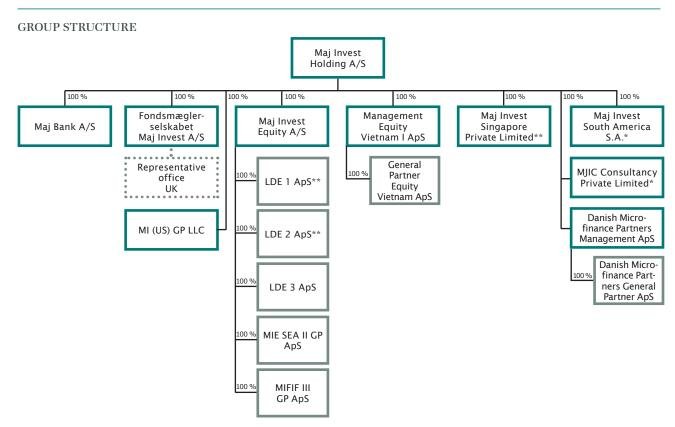
The board of directors has seven members, three of whom are elected by staff. After more than 10 years as a director, Ruth Schade resigned at the annual general meeting in April 2020. Ruth Schade was replaced by Maria Helene Hjorth.

The executive board has three members. Several of the directors and the executive board are also represented on the board of directors and/or the executive board in other companies in the group.

The directorships and executive functions of the board of directors and the executive board can be found in the section entitled "Executive functions and directorships".

The group's website, majinvest.com, provides a more detailed description of the group's legal, management and organisational structure.

The board of directors in Maj Invest Holding A/S has set a target for the share of the underrepresented gender at 25 per cent of shareholder-elected board members. This target has been set for a period up until March 2023. At year-end 2020, the share of the underrepresented gender was 25 per cent, thus meeting the target.



^{*}Jointly owned by two group companies with Maj Invest Holding A/S owning the majority.

Note: Associated companies are not included in the group chart.

^{**}Is being closed down.

The boards of directors of the subsidiaries Fondsmæglerselskabet Maj Invest A/S and Maj Bank A/S have prepared a policy that aims to increase representation of the underrepresented gender at other management levels and, moreover, to encourage diversity.

The objective is for the company to reflect the surroundings, making it an attractive choice for both clients and current and future employees.

SALARY AND REMUNERATION POLICY AND PRACTICE

Once a year, the board of directors revises the group's salary and remuneration policy and practice. The board of directors has decided not to appoint a remuneration committee due to the group's size. The salary and remuneration policy appears (in Danish) on the group's website at majinvest.com/juridisk.

Note 8 in the financial statements provides further information on the remuneration and salaries of the board of directors, the executive board and staff whose activities significantly influence the company's risk profile by fixed and variable remuneration.

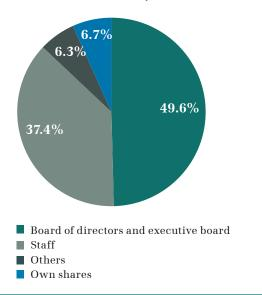
KNOWLEDGE RESOURCES

The group's business activities are based on providing advisory services regarding trading and investing in listed securities and private equity. This puts exacting demands on the qualifications and specialist know-how of the staff. A very high share of the staff has expertise in special investment areas as well as extensive experience within the financial sector.

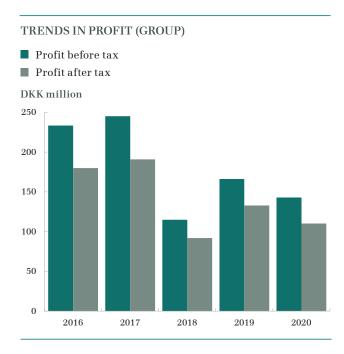
OWNERSHIP

Corporate employees have currently received an offer to buy shares in Maj Invest Holding A/S. This offer to employees should be viewed as an element in furthering shareholders' common interest, retaining the expertise and qualifications in the organisation and thus reinforcing staff commitment in a competitive financial group. The board of directors, the executive board and the majority of staff members own shares in Maj Invest Holding A/S. The shareholder distribution in Maj Invest Holding A/S as of year-end 2020 is shown in the figure below.

DISTRIBUTION OF SHARES IN MAJ INVEST HOLDING A/S



FINANCIAL REVIEW



RECOGNITION AND MEASUREMENT RISKS AND UNCERTAINTIES

The major risks pertaining to recognition and measurement relate to market and liquidity-related transactions, performance fees and, to a smaller degree, to unlisted investments and the calculation of intangible assets.

The market and liquidity-related positions are mostly placed in Danmarks Nationalbank (central bank), in Danish listed mortgage bonds and in large banks in Denmark. Moreover, there are listed as well as unlisted investments - the latter primarily relating to Maj Invest Equity - and the group's treasury-related activities. The value of investments is measured at their fair value and the value is accordingly adjusted on an ongoing basis.

Intangible assets pertain to development costs for the IT platform Maj World and software in general. These assets are written off continuously, and the useful value of Maj World and the value of software are assessed on an ongoing basis. Consequently, there is, in our opinion, a modicum of uncertainty associated with the measurement of these assets at year-end 2020.

There have been no extraordinary events in the period under review that can have affected recognition or measurement.

MAJ INVEST HOLDING A/S

Market value and currency translation adjustments relating to the company's treasury activities showed a loss of DKK 9.7 million in 2020, of which equities amounted to DKK 7.1 million. Among other things, this loss on equities should be seen in the context of the instability in the financial markets in the first quarter of 2020 caused by the COVID-19 situation. Other market value and currency translation adjustments primarily relate to currency translation adjustments as a consequence of a falling US dollar, among other things. In 2019, total market value and currency translation adjustments were DKK 40.2 million.

Other operating income amounted to DKK 7.4 million in 2020 versus DKK 9.0 million in 2019. The decline is as expected and should be seen in the context of the old funds for which the investment period has ended as there is no administration of the newer private equity funds.

Staff and administrative costs increased from DKK 12.9 million in 2019 to DKK 14.1 million in 2020. Staff-related costs have increased whereas other administrative costs have seen a small decline.

In 2020, depreciation charges on tangible assets increased DKK 1.0 million to DKK 1.8 million due to a fullyear effect in depreciation charges on software acquired during 2019.

Results from interests in associated companies totalled DKK -1.7 million in 2020 compared with DKK -9.7 million in 2019. Associated companies are attributable to the company's treasury investments and should be viewed in the context of the company's other treasury investments referred to under market value and currency translation adjustments.

Results of interests in group enterprises totalled DKK 125.7 million. Results in group enterprises are explained in more detail in the section entitled "Significant subsidiaries".

Net profit for the year amounted to DKK 110.3 million in comparison with DKK 132.9 million in 2019. Net profit for the year 2020 is satisfactory and above the downgraded forecast in the half-year report 2020, but in line with the original forecast of profit after tax in the level of DKK 110-130 million.

At year-end 2020, shareholders' equity was DKK 382.9 million and the balance sheet was DKK 531.7 million versus DKK 368.8 million and DKK 491.2 million in 2019, respectively.

SIGNIFICANT SUBSIDIARIES

Fondsmæglerselskabet Maj Invest A/S' gross income was DKK 317.7 million; an increase compared with gross income of DKK 298.8 million in 2019. Staff and administrative costs showed an increase in 2020 to DKK 159.3 million compared with DKK 153.9 million in 2019. Profit after tax amounted to DKK 122.8 million in 2020 compared with DKK 111.8 million in 2019. Shareholders' equity at year-end 2020 was DKK 262.7 million, and total assets were DKK 324.0 million.

Maj Invest Equity A/S' gross income totalled DKK 48.4 million versus DKK 53.5 million in 2019. Gross income in 2019 included carried interest. Staff and administrative costs showed a loss to DKK 40.2 million compared with DKK 42.6 million in 2019. Profit after tax was DKK 6.1 million in comparison with DKK 10.8 million in 2019. Shareholders' equity amounted to DKK 25.0 million at year-end 2020, and total assets were DKK 66.2 million.

Maj Bank A/S' gross income was DKK 10.2 million versus DKK 7.1 million in 2019. Costs totalled DKK 14.9 million, equivalent to a small increase of DKK 0.4 million compared with 2019. Profit after tax was DKK -3.7 million versus DKK -5.8 million in 2019. Shareholders' equity amounted to DKK 60.3 million at year-end 2020, and total assets were DKK 162.9 million.

For an overview of the profits and shareholders' equity of subsidiaries, please see note 27 "Group overview".

COMMENTS ON SELECTED ITEMS IN THE CONSOLI-DATED FINANCIAL STATEMENTS

The group's gross income totalled DKK 368.2 million in 2020 compared with DKK 400.2 million in 2019. The decline can be ascribed to market value and currency translation adjustments. In 2019, market value and currency translation adjustments amounted to a gain of DKK 56.4 million versus a modest loss of DKK 0.1 million in 2020. Most of the market value and currency translation adjustments relate to the group's treasury activities. In 2019, the group generated an excess return on unlisted equities (carried interest) from one of the Danish private equity funds advised by the group. Net interest and fee income rose from DKK 333.9 million in 2019 to DKK 357.9 million in 2020. The increase can be attributed to the group experiencing a large interest from international investors in the value equity product in Asset Management, resulting in a large influx of clients in the last months of 2020.

The group's cost level in the form of staff and administrative costs and depreciation charges on intangible and tangible assets amounted to DKK 223.8 million in 2020, which is an increase of DKK 3.9 million from DKK 219.9 million in 2019. Salary-related costs rose by DKK 6.6 million to DKK 154.3 million, among other things as a consequence of the average number of full-time employees increasing by five to 107 employees. Other costs declined by DKK 2.7 million and are affected by the COVID-19 situation in 2020, one of the reasons being modest travel-related expenses and lower costs for client-related activities.

Impairment losses on loans totalled a modest DKK 0.1 million compared with DKK 4.3 million in 2019. Loans have been provided in connection with a co-investment in the group's treasury investments.

For the treasury-related investments which are associated companies due to the ownership interest/share of votes, results amounted to DKK -1.7 million in 2020 versus DKK -9.7 million in 2019. Results of interests in associated companies should be seen in the context of the group's other treasury-related investments.

Consolidated profit before tax amounted to DKK 142.6 million in 2020, equivalent to a return on equity of 37.9 per cent. In 2019, consolidated profit before tax was DKK 166.3 million. Profit after tax amounted to DKK 110.3 million in 2020, which exceeded the downgraded forecast in the half-year report 2020 of profit after tax in the range of DKK 70-90 million. However, profit after tax was within the original 2020 forecast of DKK 110-130 million as expressed in the annual report 2019. In 2019, profit after tax was DKK 132.9 million.

Total consolidated assets amounted to DKK 713.0 million at year-end 2020 compared with DKK 637.1 million at year-end 2019. More than half of assets are highly liquid and consist of receivables from central banks and credit institutions and listed bond holdings.

At year-end 2020, shareholders' equity totalled DKK 382.9 million versus DKK 368.8 million in 2019. In 2020, dividends of DKK 97.6 million concerning financial year 2019 were distributed.

CAPITAL AND CAPITAL RATIOS

The group's own funds totalled DKK 264.0 million at year-end 2020 compared with DKK 247.3 million at yearend 2019. Note 26 of the financial statements shows the relationship between shareholders' equity and own funds.

The group's capital ratio was 23.0 per cent at year-end 2020 which is an increase of 1.6 percentage points in comparison with 21.4 per cent at year-end 2019. The group's own funds are still higher than the statutory minimum requirements.

Group risk exposure totalled DKK 1,147.3 million at yearend 2020 versus DKK 1,157.9 million at year-end 2019. Credit risk exposures were DKK 364.6 million, market risk exposures were DKK 113.4 million, and operational risk items were DKK 669.3 million at year-end.

At year-end 2020, the parent's own funds amounted to DKK 267.0 million versus DKK 251.5 million at year-end 2019. Given total risk exposure of DKK 726.6 million, the capital ratio was 36.7 per cent at year-end 2020. The capital ratio was 35.2 per cent at year-end 2019.

The group and the parent company both have own funds that are higher than the minimum requirements set by the board of directors.

CORPORATE RISKS

As a financial business, the group undertakes various risks relating to credit, market, liquidity and operations. Risk management is a crucial activity given full attention by management because uncontrolled development of such risks could adversely impact consolidated profit and the level of capital.

For a detailed description of corporate risks see note 29 (Financial instruments and risks) and the document (in Danish) on our website majinvest.com/kapitalforhold, which discloses financial information on capital and risks in compliance with the Capital Requirements Regulation (CRR).

DISTRIBUTION OF PROFIT

The board of directors recommends that the general meeting approves the distribution of dividends in the amount of DKK 3.0 per share of DKK 1, equivalent to approximately DKK 109 million.

OUTLOOK FOR 2021

The portion of consolidated income that depends on assets under management is increasing. Together with financial market trends, which continue to be affected by the COVID-19 situation, this increases the uncertainty of future earnings.

We expect an increase in consolidated gross income and profits which exceed the 2020 level. For 2021, we expect profit after tax in the range of DKK 140-160 million.

EVENTS AFTER THE BALANCE SHEET DATE

No events have occurred after the balance sheet date and before the signing of the annual report that are thought to materially affect the assessment of our annual report.

EXECUTIVE FUNCTIONS AND DIRECTORSHIPS

Executive functions and directorships in commercial enterprises

BOARD OF DIRECTORS

■ TOMMY PEDERSEN, CHAIRMAN

Chairman of the boards of: Fondsmæglerselskabet Maj Invest A/S Maj Invest Equity A/S Maj Invest Holding A/S Bodum Invest AG, Switzerland

Vice chairman of the boards of:

Bodum Holding AG, Switzerland, with one subsidiary

Bodum Land A/S Løvenholm Fonden

Directorships:

Jeudan A/S

Pharmacosmos Holding A/S

Managing Director:

TP Advisers ApS

Remuneration 2020: DKK 150 thousand At group level: DKK 525 thousand

■ NILS BERNSTEIN

Directorships:

Fondsmæglerselskabet Maj Invest A/S

Maj Bank A/S

Maj Invest Equity A/S

Maj Invest Holding A/S

Remuneration 2020: DKK 50 thousand At group level: DKK 325 thousand

■ MARIA HELENE HJORTH

Directorships:

Fondsmæglerselskabet Maj Invest A/S

Maj Invest Equity A/S

Maj Invest Holding A/S

Asetek A/S

Trifork Holding AG, Switzerland

CEO:

VP Securities A/S

Remuneration 2020: DKK 33 thousand At group level: DKK 117 thousand

■ JØRGEN TANG-JENSEN

Chairman of the boards of:

Strøjer Ler A/S

Strøjer Tegl A/S

Strøjer Tegl Systems A/S

Directorships:

Fondsmæglerselskabet Maj Invest A/S

Maj Invest Equity A/S

Maj Invest Holding A/S

Rockwool International A/S

Villum Fonden

VKR Holding A/S

Other offices:

Tænketanken Europa

Remuneration 2020: DKK 50 thousand At group level: DKK 175 thousand

■ TOMAS MUNKSGARD HOFF

Directorships:

Fondsmæglerselskabet Maj Invest A/S

Maj Invest Holding A/S

Director's remuneration 2020 (normal salary paid to directors elected by staff not disclosed): DKK 50 thousand

At group level: DKK 175 thousand

■ SØREN KRAG JACOBSEN

Directorships:

Maj Invest Holding A/S

Director's remuneration 2020 (normal salary paid to directors elected by staff not disclosed): DKK 50 thousand At group level: DKK 50 thousand

ANDERS MØLLER OLESEN

Directorships:

Fondsmæglerselskabet Maj Invest A/S Maj Invest Holding A/S

Director's remuneration 2020 (normal salary paid to directors elected by staff not disclosed): DKK 50 thousand At group level: DKK 175 thousand

As regards executive board members' directorships, please refer to section 80 (1) of the Danish Financial Business Act.

EXECUTIVE BOARD

■ JEPPE CHRISTIANSEN

 ${\it Chairman\ of\ the\ boards\ of:}$

EMLIKA Holding ApS with one subsidiary and one subsubsidiary
Haldor Topsøe A/S
JEKC Holding ApS

 ${\it Vice\ chairman\ of\ the\ boards\ of:}$

Novo Nordisk A/S

Directorships:
Bellabeat, Inc.
Kirkbi A/S
Novo Holdings A/S
Pluto Naturfonden

CEO:

Fondsmæglerselskabet Maj Invest A/S Maj Invest Holding A/S Managing Director: Maj Invest Equity A/S Det Kgl. Vajsenhus

Other offices:

Danish Microfinance Partners K/S, investment committee member
Maj Invest Equity 4 K/S, investment committee member
Maj Invest Equity 5 K/S, investment committee member
Maj Invest Equity Southeast Asia II K/S, investment committee member
Maj Invest Equity Vietnam I K/S, investment committee member
Maj Invest Financial Inclusion Fund II K/S, investment committee member
Maj Invest Financial Inclusion Fund III K/S, investment committee member

Salary 2020: DKK 1,073 thousand including company car subsidy. At group level: DKK 7,156 thousand including company car subsidy

■ ERIK HOLM

Chairman of the boards of: Cenex ApS ferm LIVING ApS

investment committee member

Sovino Brands ApS with 14 subsidiaries Sovino Brands Holding ApS with one subsidiary

Vice chairman of the boards of:

Arvid Nilssons Fond

SP Group A/S

Sticks 'n' Sushi Holding A/S with three subsidiaries

Directorships:

Maj Invest Singapore Private Ltd., Singapore

AO Invest A/S

Brødrene A. & O. Johansen A/S

Maj Invest South America S.A., Peru

Fonden Maj Invest Equity General Partner

MIE5 Datterholding 8 ApS

Wendelbo Møbel Design A/S with one subsidiary

CEO:

Maj Invest Equity A/S

Managing Director: Fondsmæglerselskabet Maj Invest A/S Maj Invest Holding A/S Erik Holm Holding ApS MIE5 Holding 4 ApS

$Other\ of fices:$

Maj Invest Equity 4 K/S, $investment\ committee\ member$ Maj Invest Equity 5 K/S, investment committee member Maj Invest Equity Southeast Asia II K/S, $investment\ committee\ member$ Maj Invest Equity Vietnam I K/S, investment committee member

Salary 2020: DKK 815 thousand At group level: DKK 5,435 thousand

■ HENRIK PARKHØI

Directorships: Maj Bank A/S Maj Invest Singapore Private Ltd., Singapore Maj Invest South America S.A., Peru $Investerings for valtnings selskabet \, SEB invest \, A/S$

Deputy CEO:

Fondsmæglerselskabet Maj Invest A/S

Managing Director: Maj Invest Holding A/S

Salary 2020: DKK 830 thousand At group level: DKK 5,535 thousand



FINANCIAL STATEMENTS

		Group		Pa	Parent	
DKK thousand	Notes	2020	2019	2020	2019	
Interest income	3	2,926	1,509	951	643	
Interest expense	4	(2,721)	(2,244)	(1,313)	(1,057)	
Net interest income		204	(734)	(362)	(414)	
Dividend on equities etc.		964	593	718	138	
Fee and commission income		374,636	352,643	-	-	
Fee and commission expense		(17,953)	(18,557)	(83)	(49)	
Net interest and fee income	6, 7	357,852	333,944	273	(325)	
Market value and currency translation adjustments	5, 6, 7	(65)	56,374	(9,653)	40,237	
Other operating income		10,367	9,832	7,357	8,979	
Staff costs and administrative expenses	8	(218,664)	(215,062)	(14,105)	(12,898)	
Depreciation, amortisation and impairment						
of intangible and tangible assets		(4,888)	(4,810)	(1,792)	(816)	
Other operating costs		(214)	-	-	-	
Loan impairment charges	9	(89)	(4,286)	(89)	(4,286)	
Results of interests in associated						
companies and group enterprises	15, 16	(1,739)	(9,706)	123,942	103,762	
Profit before tax		142,560	166,288	105,934	134,655	
Tax	10	(32,289)	(33,345)	4,337	(1,712)	
Net profit for the year		110,271	132,943	110,271	132,943	
Other comprehensive income						
Translation of results of foreign entities		(1,465)	(577)	(1,465)	(577)	
Other comprehensive income, total		(1,465)	(577)	(1,465)	(577)	
		108,806	132,366	108,806	132,366	

For distribution		
Transferred from "Other reserves"	-	140,619
Transferred from "Retained earnings previous years"	109,050	105,415
Net profit for the year	110,271	132,943
For distribution, total	219,321	378,977
Proposed distribution		
Proposed dividend	109,050	105,415
Extraordinary dividend distributed in the financial year	-	140,619
Provision for "Reserve for revaluation using the equity method"	128,919	121,446
Provision for equity under "Retained earnings"	(18,647)	11,497
Distributed amount, total	219,321	378,977

BALANCE SHEET

		Group		Parent		
DKK thousand	Notes	31.12.2020	31.12.2019	31.12.2020	31.12.2019	
ASSETS						
Cash in hand and demand deposits with central banks		9,600	9,627	3	2	
Due from credit institutions and central banks	11	229,455	174,307	7,145	8,610	
Loans and other receivables at fair value	12	9,848	2,407	9,844	2,398	
Bonds at fair value	13	232,835	205,412	5,151	5,762	
Equities etc.	14	129,487	144,981	113,163	133,101	
Interests in associated companies	15	26,047	27,577	26,047	27,577	
Interests in group enterprises	16	-	-	360,219	307,123	
Intangible assets	17	6,643	8,240	3,619	3,949	
Other tangible assets	18	3,084	4,161	16	17	
Current tax assets		422	3,878	4,085	-	
Deferred tax assets		73	76	-	-	
Other assets	19	55,848	47,136	1,891	1,868	
Prepaid expenses		9,615	9,334	499	775	
Total assets		712,957	637,137	531,681	491,184	

BALANCE SHEET

			Group]	Parent	
DKK thousand	Notes	31.12.2020	31.12.2019	31.12.2020	31.12.2019	
LIABILITIES						
Debt						
Due to credit institutions	21	123,519	86,211	123,519	86,211	
Deposits	22	99,487	67,202	-	-	
Current tax liabilities		1,050	68	-	1,989	
Other liabilities	23	71,074	85,792	22,221	32,940	
Prepaid income		33,995	23,891	2,213	379	
Total debt		329,125	263,165	147,953	121,520	
Provisions						
Provisions for deferred tax		891	1,164	788	857	
Other provisions	24	-	4,000		-	
Provisions, total		891	5,164	788	857	
Shareholders' equity						
Share capital		36,350	36,350	36,350	36,350	
Accumulated value adjustments						
Accumulated currency translation						
of foreign entities		(2,206)	(741)	(2,206)	(741)	
Other reserves						
Net revaluation using the equity method		-	-	56,912	55,993	
Other reserves		28,876	25,942	86,785	83,850	
Retained earnings		210,870	201,842	96,050	87,940	
Proposed dividend		109,050	105,415	109,050	105,415	
Total shareholders' equity		382,941	368,808	382,941	368,808	
Total liabilities		712,957	637,137	531,681	491,184	

Notes not referred to: 1, 2, 20, 25, 26, 27, 28 and 29.

STATEMENT OF CAPITAL - GROUP

2020			Currency			
	Share	Other	translation	Retained	Proposed	
DKK thousand	capital	reserves	reserve	earnings	dividend	Total
Shareholders' equity, year-end 2019	36,350	25,942	(741)	201,842	105,415	368,808
Net profit for the year	-	-	-	110,271	-	110,271
Other comprehensive income						
Translation of results						
of foreign entities	-	-	(1,465)	-	-	(1,465)
Other comprehensive income, total	-	-	(1,465)	-	-	(1,465)
Comprehensive income for the year, total	-	-	(1,465)	110,271	-	108,806
Transactions with owners						
Dividend 2019	-	-	-	-	(97,608)	(97,608)
Non-distributed dividend, own shares 2019	-	-	-	7,807	(7,807)	-
Proposed dividend	-	-	-	(109,050)	109,050	-
Acquisition of own shares	-	(4,223)	-	-	-	(4,223)
Sale of own shares	-	7,157	-	-	-	7,157
Shareholders' equity, year-end 2020	36,350	28,876	(2,206)	210,870	109,050	382,941

STATEMENT OF CAPITAL - GROUP

2019			Currency			
	Share	Other	translation	Retained	Proposed	
DKK thousand	capital	reserves	reserve	earnings	dividend	Total
Shareholders' equity, year-end 2018	36,350	15,783	(164)	308,325	58,160	418,455
Net profit for the year	-	-	-	132,943	-	132,943
Other comprehensive income						
Translation of results						
of foreign entities	-	-	(577)	-	-	(577)
Other comprehensive income, total	-	-	(577)	-	-	(577)
Comprehensive income for the year, total	-	-	(577)	132,943	-	132,366
Transactions with owners						
Dividend 2018	-	-	-	-	(51,552)	(51,552)
Non-distributed dividend, own shares 2018	-	-	-	6,608	(6,608)	-
Extraordinary dividend 2019	-	-	-	(152,670)	-	(152,670)
Non-distributed dividend, own shares 2019	-	-	-	12,051	-	12,051
Proposed dividend	-	-	-	(105,415)	105,415	-
Issue of options	-	858	-	-	-	858
Acquisition of own shares	-	(12,556)	-	-	-	(12,556)
Sale of own shares	-	21,856	-	-	-	21,856
Shareholders' equity, year-end 2019	36,350	25,942	(741)	201,842	105,415	368,808

STATEMENT OF CAPITAL - PARENT

2020		Reserve for net revalua-		Currency			
DKK thousand	Share capital	tion using equity method	Other reserves	translation reserve	Retained earnings	Proposed dividend	Total
Shareholders' equity, year-end 2019	36,350	55,993	83,850	(741)	87,940	105,415	368,808
Net profit for the year	-	128,919	-	-	(18,647)	_	110,271
Other comprehensive income							
Translation of results							
of foreign entities	-	-	-	(1,465)	-	-	(1,465)
Other comprehensive income, total	-	-	-	(1,465)	-	-	(1,465)
Comprehensive income for the year, total	-	128,919	-	(1,465)	(18,647)	-	108,806
Transactions with owners							
Dividend 2019	-	-	-	-	-	(97,608)	(97,608)
Non-distributed dividend, own shares 2019	-	-	-	-	7,807	(7,807)	-
Expected dividend from subsidiaries*	-	(128,000)	-	-	128,000	-	-
Proposed dividend	-	-	-	-	(109,050)	109,050	-
Issue of options	-	-	-	-	-	-	-
Acquisition of own shares	-	-	(4,223)	-	-	-	(4,223)
Sale of own shares	-		7,157	-	-	-	7,157
Shareholders' equity, year-end 2020	36,350	56,912	86,785	(2,206)	96,050	109,050	382,941

^{*}Dividend will be approved at the annual general meeting in the spring 2021.

STATEMENT OF CAPITAL - PARENT

2019	Share	Reserve for net revalua- tion using	Other	Currency translation	Retained	Proposed	
DKK thousand	capital	equity method	reserves	reserve	earnings	dividend	Total
Shareholders' equity, year-end 2018	36,350	115,547	107,702	(164)	100,859	58,160	418,455
Net profit for the year	-	121,446	-	-	11,497	-	132,943
Other comprehensive income							
Translation of results							
of foreign entities	-	-	-	(577)	-	-	(577)
Other comprehensive income, total	-	-	-	(577)	-	-	(577)
Comprehensive income for the year, total	-	121,446	-	(577)	11,497	-	132,366
Transactions with owners							
Dividend 2018	-	-	-	-	-	(51,552)	(51,552)
Non-distributed dividend, own shares 2018 $$	-	-	6,608	-	-	(6,608)	-
Extraordinary dividend from							
subsidiaries 2019	-	(100,000)	100,000	-	-	-	-
Expected dividend from subsidiaries*	-	(81,000)	-	-	81,000	-	-
Extraordinary dividend 2019	-	-	(152,670)	-	-	-	(152,670)
Non-distributed dividend, own shares 2019	-	-	12,051	-	-	-	12,051
Proposed dividend	-	-	-	-	(105,415)	105,415	-
Issue of options	-	-	858	-	-	-	858
Acquisition of own shares	-	-	(12,556)	-	-	-	(12,556)
Sale of own shares	-	-	21,856	-	-	-	21,856
Shareholders' equity, year-end 2019	36,350	55,993	83,850	(741)	87,940	105,415	368,808

^{*}Dividend was approved at the annual general meeting in the spring 2020.

STATEMENT OF CAPITAL - PARENT

The company's share capital consists of 36,350,000 shares of DKK 1 (year-end 2019: 36,350,000).

The company has issued 998,186 options (2019: 998,186 options) entitling holders to subscribe for a share. The options are issued at fair value. The options may be exercised in one annual period up to four weeks after the annual general meeting and until April 2023. The strike price of the issued options is the fair value at the time of issue.

Own shares	Sha	ares	In per cent
2020	Number	Nom. value	of capital
Own shares 1 January	2,692,124	2,692,124	7.4%
Acquisition of own shares	371,875	371,875	1.0%
Sale of own shares	(627,900)	(627,900)	(1.7%)
Own shares 31 December	2,436,099	2,436,099	6.7%

Own shares were acquired in connection with employees and board members leaving the group. Own shares were sold in connection with the recruitment of group staff and directors joining the board as well as an extraordinary offer made to corporate employees. The value of the annual acquisition and sale of own shares was a net sale of DKK 2.935 thousand.

Own shares	S	hares	In per cent
2019	Number	Nom. value	of capital
Own shares 1 January	3,299,228	3,299,228	9.1%
Acquisition of own shares	870,800	870,800	2.4%
Sale of own shares	(1,477,904)	(1,477,904)	(4.1%)
Own shares 31 December	2,692,124	2,692,124	7.4%

Own shares were acquired in connection with employees leaving the group. Own shares were sold in connection with the recruitment of group staff and as an extraordinary offer made to corporate employees. The value of the annual acquisition and sale of own shares was a net sale of DKK 9,300 thousand.

Note 1 Accounting principles

GENERAL

The annual report, which comprises the group and its parent, Maj Invest Holding A/S, has been prepared in compliance with the Danish Financial Business Act, including the Executive Order on Financial Reporting for Credit Institutions and Investment Companies etc.

Due to an amendment to the Executive Order on Financial Reporting, the group has implemented new accounting policies concerning leasing with effect from 1 January 2020. Lease and leasing agreements with maturities exceeding 12 months are now recognised in the balance sheet with the capitalised value of the leasing payments as a leasing asset or leasing liability. The implementation of these new policies has not had a significant effect on the group's financial reporting for 2020.

Aside from the above, the accounting policies are the same as last year.

Consolidation

The consolidated financial statements comprise the parent, Maj Invest Holding A/S, and the entities, in which the parent directly or indirectly holds more than 50% of the voting rights, or in which the parent has a controlling interest through its holding of shares or in some other manner.

The consolidated financial statements are prepared by aggregating uniform income, costs, assets and liabilities. Intra-group income and expenses, accounts and intra-group profit or loss arising from transactions between consolidated entities are eliminated.

The financial statements included in the consolidated financial statements have been prepared in compliance with the group's accounting policies.

The parent's interests in consolidated subsidiaries are eliminated against the parent's share of the particular subsidiary's equity value.

Recognition and measurement

All income and expenses relating to the reporting period are recognised in the income statement regardless of time of payment.

 $Retrocession \ fees \ are \ recognised \ after \ deduction \ of fees \ which \ contractually \ are \ to \ be \ settled \ with \ the \ client.$

Assets are recognised in the balance sheet, if, in all probability, future economic benefits will flow to the company, and the values of such assets can be measured reliably.

Liabilities are recognised in the balance sheet, if, in all probability, future economic benefits will flow out of the company, and the values of such liabilities can be measured reliably.

On initial recognition, assets and liabilities are measured at cost. Measurement of assets and liabilities after initial recognition is made as described below for each accounting item.

Recognition and measurement of assets and liabilities have taken into account any information available after the balance sheet date but before the presentation of the annual report, either affirming or not affirming conditions existing on the balance sheet date.

Foreign currency

 $Transactions \ in \ foreign \ currency \ are \ translated \ into \ Danish \ kroner \ at \ the \ exchange \ rates \ prevailing \ on \ the \ transaction \ date.$

 $Monetary\ items\ in\ currencies\ other\ than\ Danish\ kroner\ are\ translated\ into\ Danish\ kroner\ at\ the\ closing\ rates\ of\ the\ particular\ currencies\ on\ the\ balance\ sheet\ date.$

Non-monetary items in currencies other than Danish kroner recognised at cost are translated into Danish kroner at the exchange rates on the transaction date.

Note 1 continued

Non-monetary items in currencies other than Danish kroner recognised at fair value are translated into Danish kroner at the closing rates on the balance sheet date.

Any currency translation adjustments are recognised in the income statement. Any currency translation adjustments relating to foreign entities are recognised in other comprehensive income.

Derivatives

On initial recognition, derivatives are recognised at cost in the balance sheet and subsequently measured at fair value. Any changes in the fair values of derivatives are recognised currently in the income statement.

Intra-group transactions

Intra-group transactions are made on an arm's length basis or settled on the basis of actual costs.

Translation of foreign entities

The profits or losses of foreign associated companies or subsidiaries, which are independent units, are translated at the rates on the transaction date or corresponding average rates.

Balance sheet items are translated at the rates on the balance sheet date. Any currency translation adjustments arising from the translation of equity at the beginning of the year and any currency translation adjustments arising from the translation into Danish kroner (DKK) of profits or losses of foreign entities' functional rates are recognised directly in other comprehensive income.

Tax

Tax on the year's results consisting of current tax and deferred tax for the reporting period is recognised in the income statement with the portion that is attributable to the results for the year and directly via equity with the portion that is attributable to equity transactions. Any changes in deferred tax due to tax rate adjustments are recognised in the income statement.

Provisions are made for both current and deferred taxes for the period under review in respect of the jointly taxed consolidated entities. The company is jointly taxed with all its subsidiaries residing in Denmark. The tax effect of joint taxation is allocated to profit or loss in the consolidated entities in proportion to their taxable incomes. The jointly taxed entities are included in the Danish tax prepayment scheme.

Provisions for deferred tax on any temporary differences between the tax base of assets and liabilities and their carrying amounts are measured using the balance-sheet liability method. If a temporary difference is negative, a deferred tax asset will be recognised if, in all probability, it can be applied to reduce any future tax liability.

Any deferred tax is measured in compliance with current tax rules and at the tax rate likely to be applicable once any temporary differences have been eliminated. Any deferred tax assets or liabilities are presented after offsetting in the same legal entity.

INCOME STATEMENT

Interest, dividends, fees and commissions

Interest, fees and commissions are accrued and recorded in the period they are earned and recognised in the income statement at the amounts relevant to the period under review.

Interests are presented gross, i.e. negative interests on due from credit institutions and bonds are presented under interest expenses, and negative interests on deposits are presented under interest income.

Note 1 continued

Commissions and fees etc., which are an integral part of the effective interest rate, are recognised as part of amortised cost. Commissions and fees etc., which are considered an integral part of the effective interest rate, are accrued and recognised over the term to maturity.

Dividends are recognised in the income statement at the time of declaration or on the distribution of interim dividends.

Performance-related investment management fees/carried interest are recorded as income once the management service has been provided and the company, in all probabilty, will be entitled to such fees. Any non-recognised performance-based management fees are mentioned under "Contingent assets".

Fees and commissions received will include income from services vis-a-vis clients.

Market value adjustments

Any differences between the fair values and the carrying amounts of securities are recognised as market value adjustments.

Other operating income

Other operating income includes items of a nature secondary to the company's core activity, including fees from entities for which we carry out administrative tasks. Other operating income is accrued when earned and recognised in the income statement at the amounts relevant to the period under review.

Staff costs and administrative expenses

Staff costs and administrative expenses include salaries, pensions and social costs, rent, IT costs, legal and audit fees and other administrative expenses. Costs relating to benefits and other payments payable to employees, including holiday pay etc., are recognised in step with employees performing the work entitling them to such benefits and other payments.

Results of interests in associated companies and group enterprises

The proportionate shares of net profits or losses for the reporting period in associated companies and subsidiaries are recognised as results of interests in associated companies and group enterprises.

BALANCE SHEET

ASSETS

Receivables from credit institutions and central banks

On initial recognition, receivables from credit institutions and central banks are recognised at their fair values and subsequently at amortised cost.

Loans and other receivables

Loans and other receivables are recognised at amortised cost. Loans and other receivables are not held for trading purposes and only include loans

where the borrower has no contractual right to repay the loan with tradable bonds is sued by the company.

Loans and receivables, where there has not been a significant increase in credit risk since the first recognition, are written down by an amount corresponding to the statistically expected loss in the coming 12 months, while loans and receivables which have seen a significant increase in credit risk are written down by an amount corresponding to the expected loss over the remaining term of the loan/receivable. For loans and receivables that are impaired (non-performing), only interest on the written-down amount is recognised as income. As part of the group's treasury activities, Maj Invest Holding A/S has provided limited loans to commercial enterprises. Maj Bank A/S also has a very limited number of deposit accounts that are overdrawn due to payment of fees. The group has therefore not developed models for the impairment of loans and receivables. Writedowns are based on individual valuations and estimates.

Note 1 continued

Securities

Securities are recognised at their fair values on the balance sheet date. The fair values of unlisted investments are the transaction prices that would result from a trade between independent parties. The fair values of interests in private equity funds are computed at the fair values of the underlying investments in compliance with the International Private Equity and Venture Capital Valuation Guidelines drawn up by the IPEV Board. The settlement date is used as the date of recognition. Any change in value between the trade date and the settlement date is recognised as a financial asset or a financial liability.

Interests in associated companies and group enterprises

Interests in associated companies and subsidiaries are recognised and measured using the equity method. The proportionate interests in the equity values of associated companies or group enterprises computed on the basis of the fair values of identifiable net assets at the time of acquisition are recognised in "Interests in associated companies and group enterprises".

Goodwill is not amortised, but tested for impairment – at a minimum once annually. Write-downs as a result of impairment are included in the profit and loss account under investments in associated companies and group enterprises.

The total net revaluation of investments in associated and affiliated companies is allocated via the distribution of profits to the reserve for net revaluation using the intrinsic value method under the equity's statutory reserves. Reserves are reduced by dividend payments to the parent company and are adjusted by other equity movements in the subsidiaries.

Exchange rate adjustments for translation of foreign entities are recognised under other comprehensive income.

Intangible assets

Intangible assets consist of a trading system, a portfolio management system and computer software. Intangible assets are measured at cost with the deduction of any amortisation or impairment losses. These assets are amortised on a straight-line basis over their estimated useful lives or over the relevant contractual periods:

- Trading system : 60 months - Computer software and portfolio management system : 36 months

Other tangible assets

Other tangible assets are measured at cost with the deduction of any depreciation or impairment losses. These assets are depreciated on a straight-line basis over their estimated useful lives:

- Computer equipment : 36 months - Furnitures, fixtures and equipment : 36 months

Recoverable amounts

The carrying amounts of intangible assets and other tangible assets are reviewed annually to determine whether there is an indication for impairment in addition to any depreciation or amortisation charges. If so, an impairment test will determine whether the recoverable amount is lower than the carrying amount, and the asset will subsequently be recorded at the lower recoverable amount. The recoverable amount of an asset is calculated as the higher of its net selling price or its value in use.

Other assets

Income falling due after year-end and any interest receivable will be recognised in other assets. Any significant amounts receivable and falling due more than 12 months after the period in which they were earned are discounted at their present values on the balance sheet date. The discounting rate used matches the market rate of return of the particular amounts receivable.

Note 1 continued

Any positive fair values of derivatives, including spot transactions, are recognised in other assets.

Prepaid expenses

Prepaid expenses incurred on or before the balance sheet date, but concerning subsequent reporting periods are recorded as prepayments. Prepaid expenses are measured at cost.

LIABILITIES

Deposits

 $Deposits\ include\ debts\ to\ private\ people\ and\ counterparties, not\ being\ credit\ institutions\ and\ central\ banks, including\ ordinary\ demand\ deposits\ and\ special\ deposits. On\ initial\ recognition,\ deposits\ are\ recognised\ at\ their\ fair\ values\ and\ subsequently\ at\ amortised\ cost.$

Debts to credit institutions

On initial recognition, debts to credit institutions are measured at their fair values and subsequently at amortised cost.

Other liabilities

Other liabilities are measured at their net realisable values.

Expenses falling due after year-end and any interest payable are recorded in other liabilities. Any negative fair values of derivatives, including spot transactions, are recognised in other liabilities.

Prepaid income

Income received before the balance sheet date, but concerning subsequent reporting periods are recorded as prepaid income. Prepaid income is measured at cost.

Provisions

A provision is a liability that is uncertain in terms of amount or timing. A provision is recognised in the balance sheet, if, in all probability, future economic benefits will flow out of the company, and the value of such provision can be reliably measured.

The values of any future liabilities are measured at their present values to the extent that the discounting of such liabilities is of significance to the measurement of the size of the particular provision. The discount rate used matches the market rate of return in respect of the liability in question.

Shareholders' equity

Premiums in respect of issued options and warrants and any redemption of options and warrants in respect of corporate shares are recognised in other reserves as movements in equity.

Any obligation to buy back shares in the event of an employee leaving the company's employment is deducted from equity and recorded as debt in other liabilities. The debt is computed at the amount of shares that the company is obliged to buy back in compliance with the shareholders' agreement duly considering the capital requirements of the group and the company.

Any purchases or sale of own shares are recognised directly at the transaction value and recognised as a change directly in equity via "Other reserves".

Any proposed dividends are recognised as a liability at the time of adoption at the annual general meeting (time of declaration). Dividends to be paid for the period under review will be recorded as a separate item in shareholders' equity.

Note 2 Financial highlights - group (5-year overview)

INCOME STATEMENT

DKK thousand	2020	2019	2018	2017	2016
Net interest and fee income	357,852	333,944	342,357	406,316	423,517
Market value and currency translation adjustments	(65)	56,374	(11,427)	45,456	14,509
Staff costs and administrative expenses	(218,664)	(215,062)	(212,039)	(208,994)	(208,492)
Impairment charges on loans and receivables etc.	(89)	(4,286)	-	-	-
Results of interests in associated companies					
and group enterprises	(1,739)	(9,706)	(7,021)	(5,333)	-
Net profit for the year	110,271	132,943	91,982	190,924	180,004

BALANCE SHEET

Loans	9,848	2,407	6,346	3,366	3,366
Shareholders' equity	382,941	368,808	418,455	424,201	515,746
Total assets	712,957	637,137	665,740	691,600	798,370

RATIOS AND KEY FIGURES

Return on equity before tax	37.9%	42.2%	27.3%	52.2%	53.4%
Return on equity after tax	29.3%	33.8%	21.8%	40.6%	41.2%
Cost/income ratio	1.64	1.74	1.53	2.13	2.08
Cost in % of income	61.1%	57.4%	65.5%	46.9%	48.0%
Tier 1 capital ratio	23.0%	21.4%	33.0%	31.1%	28.8%
Capital ratio	23.0%	21.4%	33.0%	31.1%	28.8%
Own funds in relation to minimum capital requirements	2.9	2.7	4.1	3.9	3.6
Return on assets expressed as the ratio					
between net profit for the year and total assets	15.5%	20.9%	13.8%	27.6%	22.5%

Ratios and key figures were drawn up in accordance with the definitions of the Danish Financial Supervisory Authority (FSA).

Note 2 Financial highlights - parent (5-year overview)

INCOME STATEMENT

DKK thousand	2020	2019	2018	2017	2016
Net interest and fee income	273	(325)	(33)	3,528	3,663
Market value and currency translation adjustments	(9,653)	40,237	(15,066)	39,681	9,624
Staff costs and administrative expenses	(14,105)	(12,898)	(13,955)	(12,932)	(18,648)
Impairment charges on loans and receivables etc.	(89)	(4,286)	-	-	-
Results of interests in associated					
companies and group enterprises	123,942	103,762	102,817	155,805	177,505
Net profit for the year	110,271	132,943	91,982	190,924	180,004

BALANCE SHEET

Loans	9,844	2,398	6,340	3,366	3,366
Shareholders' equity	382,941	368,808	418,455	424,201	515,746
Total assets	531,681	491,184	517,821	560,538	615,643

RATIOS AND KEY FIGURES

Return on equity before tax	28.2%	34.2%	19.9%	42.6%	41.7%
Return on equity after tax	29.3%	33.8%	21.8%	40.6%	41.2%
Cost/income ratio	7.63	8.48	6.99	16.42	10.77
Cost in % of income	13.1%	11.8%	14.3%	6.1%	9.3%
Tier 1 capital ratio	36.7%	35.2%	52.3%	49.9%	40.9%
Capital ratio	36.7%	35.2%	52.3%	49.9%	40.9%
Own funds in relation to minimum capital requirements	4.6	4.4	6.5	6.2	5.1
Return on assets expressed as the ratio					
between net profit for the year and total assets	20.7%	27.1%	17.8%	34.1%	29.2%

Ratios and key figures were drawn up in accordance with the definitions of the Danish Financial Supervisory Authority (FSA).

	Gı	roup	Parent		
DKK thousand	2020	2019	2020	2019	
Note 3 Interest income					
Due from credit institutions	233	98	5	6	
Loans and other receivables	582	221	582	221	
Bonds	1,884	1,008	372	409	
Negative interest from deposits	247	30	-	-	
Derivatives (foreign exchange contracts)	(171)	-	(12)	-	
Of which foreign exchange contracts represent	(171)	-	(12)	-	
Other interest income	152	152	4	6	
Total interest income	2,926	1,509	951	643	
Note 4 Interest expenses					
Credit institutions	(1,262)	(904)	(1,262)	(904)	
Negative interest from credit institutions and central banks	(1,032)	(784)	(50)	(94)	
Negative interest from bonds	(166)	(299)	-	-	
Other interest expenses	(261)	(256)	(0)	(59)	
Total interest expenses	(2,721)	(2,244)	(1,313)	(1,057)	
-		-			
Note 5 Market value and currency translation adjustments					
Bonds	2,738	(283)	63	192	
Equities etc.	(567)	56,569	(7,083)	39,651	
Currency	(1,722)	553	(2,633)	394	
Derivatives	(515)	(464)	-	-	
Total market value and currency translation adjustments	(65)	56,374	(9,653)	40,237	
Note 6 Net interest, fee income and market value and					
currency tranlation adjustments by business area					
Net interest and fee income					
Asset Management	266,312	245,933	-	-	
Equity	82,409	81,338	_	_	
Treasury	236	(875)	273	(325)	
Maj Bank	8,894	7,547	-	-	
Total net interest and fee income	357,852	333,944	273	(325)	
Manhat radio and assessment and all the state of the stat					
Market value and currency translation adjustments	5.000	E 000			
Asset Management	5,603	5,086	-	-	
Equity	(5.000)	11,313	(0.050)	40.00=	
Treasury	(5,669)	39,975	(9,653)	40,237	
Total market value and currency translation adjustments	(65)	56,374	(9,653)	40,237	

	G	roup	Parent	
DKK thousand	2020	2019	2020	2019
Note 7 Geographical segmentation				
Net interest and fee income				
Denmark	249,277	265,616	(165)	(798)
Other Europe	55,767	39,192	=	-
Asia	762	468	438	473
North America	43,281	19,743	-	_
South America	(4)	(10)	-	-
Oceania	8,770	8,935	-	-
Total net interest and fee income	357,852	333,944	273	(325)
Market value and currency translation adjustments				
Denmark	5,206	55,759	(4,900)	39,210
Other Europe	(548)	(357)	(10)	35
Asia	(591)	827	(581)	834
North America	(4,162)	158	(4,162)	158
South America	29	(13)	-	_
Total market value and currency translation adjustments	(65)	56,374	(9,653)	40,237
Note 8 Staff costs and administrative expenses				
Directors				
Directors, fixed remuneration	(1,600)	(1,600)	(450)	(450)
Directors, variable remuneration	(1,000)	(1,000)	(100)	(100)
Total	(1,600)	(1,600)	(450)	(450)
Total	(1,000)	(1,000)	(150)	(100)
Executive board				
Executive board, fixed remuneration	(17,927)	(16,883)	(2,689)	(2,532)
Executive board, variable remuneration	(200)	(300)	(30)	(45)
Total	(18,127)	(17,183)	(2,719)	(2,577)
Other significant risk takers				
Risk takers, fixed remuneration	(38,355)	(28,204)	(1,113)	(1,096)
Risk takers, variable remuneration	(1,400)	(1,125)	(30)	(60)
Total	(39,755)	(29,329)	(1,143)	(1,156)
Staff costs				
Salaries	(67,325)	(75,010)	(4,407)	(4,447)
Pensions	(8,921)	(7,651)	(619)	(505)
Social security costs and payroll tax based on				
Financial Services Payroll Tax Act	(18,559)	(16,921)	(1,519)	(36)
Total	(94,806)	(99,582)	(6,545)	(4,987)
Other administrative expenses	(64,376)	(67,368)	(3,248)	(3,728)

 $Number of: Board of directors \ 7 \ (2019: 7), executive \ board \ 3 \ (2019: 3). \ Other \ significant \ risk \ takers \ group \ 16 \ (2019: 15), parent \ 2 \ (2019: 2).$ Remuneration for resigned director Ruth Schade 2020: DKK 17 thousand. On group level: DKK 58 thousand.

Note 8 continued

 $Executive\ board\ members'\ investment\ commitment/employment\ contracts\ involving\ performance\ bonus/carried\ interest.$

2020	Jeppe Christia	ansen	Erik Holm	1	Henrik Par	khøi
- = No commitment or						
not included	Performance	Carried	Performance	Carried	Performance	Carried
+ = Included in scheme	bonus	interest	bonus	interest	bonus	interest
LD Equity 3 K/S	+	-	+	-	+	-
Maj Invest Equity 4 K/S	-	+	-	+	-	-
Maj Invest Equity 5 K/S	-	+	-	+	-	-
Maj Invest Equity Vietnam I K/S	-	+	-	+	-	+
Danish Microfinance						
Partners K/S	-	-	-	-	-	-
Maj Invest Equity Southeast						
Asia II K/S	-	+	-	+	-	-
Maj Invest Financial						
Inclusion Fund II K/S	-	+	-	+	-	+
Maj Invest Financial						
Inclusion Fund III K/S	-	+	-	-		+

 $Executive\ board\ members'\ investment\ commitment/employment\ contracts\ involving\ performance\ bonus/carried\ interest.$

2019	Jeppe Christia	ansen	Erik Holn	n	Henrik Park	khøi
- = No commitment or						
not included	Performance	Carried	Performance	Carried	Performance	Carried
+=Included in scheme	bonus	interest	bonus	interest	bonus	interest
LD Equity 1 K/S	-	-	-	-	-	-
LD Equity 3 K/S	+	-	+	-	+	-
Maj Invest Equity 4 K/S	-	+	-	+	-	-
Maj Invest Equity 5 K/S	-	+	-	+	-	-
Maj Invest Equity Vietnam I K/S	-	+	-	+	-	+
Danish Microfinance						
Partners K/S	-	-	-	-	-	-
Maj Invest Equity Southeast						
Asia II K/S	-	+	-	+	-	-
Maj Invest Financial						
Inclusion Fund II K/S	-	+	-	+	-	+
Maj Invest Financial						
Inclusion Fund III K/S	-	+	-	-	-	+

Note 8 continued

	Gr	roup	Par	ent
DKK thousand	2020	2019	2020	2019
Number of employees				
Average number of employees				
(full-time equivalent)	107	102	8	8
Auditors appointed by the general meeting, fees				
Statutory audit of financial statements	(774)	(718)	(166)	(133)
Other assurance services	(463)	(519)	(19)	(68)
Tax advisory services	(31)	-	-	-
Non-audit services	(264)	(351)	(12)	(104)
Total audit and non-audit fees	(1,532)	(1,587)	(197)	(305)

Note 9 Loan impairment charges

 $Gross\ loans, guarantees\ and\ loan\ commitments\ amount\ to\ DKK\ 9,938\ thousand\ (2019:\ DKK\ 2,422\ thousand),\ DKK\ 252\ thousand\ (2019:\ DKK\ 2,422\ thousand),\ DKK\ 252\ thousand\ (2019:\ DKK\ 2,422\ thousand),\ DKK\ 252\ thousand\ (2019:\ DKK\ 2,422\ thousand\ (201$ (2019: DKK 252 thousand) and DKK 2,962 thousand (2019: DKK 0 thousand), respectively, and are allocated to stage 1 based on a specific assessment of the credit risk. Total loan impairment charges on the balance sheet amount to DKK 94 thousand (2019: DKK 24 thousand). Gross loans, guarantees and loan commitments recognised in the balance sheet total DKK 9,844 thousand (2019: DKK 2,398 thousand), DKK 252 thousand (2019: DKK 252 thousand) and DKK 2,962 thousand (2019: DKK 0 thousand), respectively.

Group

 $Gross \ loans, guarantees \ and \ loan \ commitments \ amount \ to \ DKK \ 9,942 \ thousand \ (2019: DKK \ 2,431 \ thousand), DKK \ 848 \ thousand$ $(2019: DKK\ 890\ thousand)\ and\ DKK\ 2,962\ thousand\ (2019: DKK\ 0\ thousand), respectively,\ and\ are\ allocated\ to\ stage\ 1\ based\ on\ a$ specific assessment of the credit risk. Total loan impairment charges on the balance sheet amount to DKK 94 thousand (2019: DKK 24 thousand). Gross loans, guarantees and loan commitments recognised in the balance sheet total DKK 9,848 thousand (2019: DKK 2,407 thousand), DKK 848 thousand (2019: DKK 890 thousand) and DKK 2,962 thousand (2019: DKK 0 thousand), respectively.

Tax on profit for the year	(32,680)	(32,542)	3,946	(1,998)
Adjustment of prior-year tax charges	119	67	323	1,155
Adjustment of deferred tax	273	(871)	69	(869)
Total tax	(32,289)	(33,345)	4,337	(1,712)
Effective tax rate				
Current tax rate	22.0%	22.0%	22.0%	22.0%
Adjustment of non-taxable items	0.3%	(3.8%)	(0.0%)	(2.9%)
Adjustment of results of interests				
in associated companies and group enterprises	0.4%	1.9%	(25.7%)	(17.0%)
Adjustment of prior-year tax charges	(0.1%)	(0.0%)	(0.3%)	(0.9%)
Total effective tax rate	22.6%	20.1%	(4.1%)	1.3%

Deferred tax relates to intangible and other tangible assets.

There is no provision for deferred tax in respect of interests in associated companies and group enterprises.

	Group		Parent	
DKK thousand	31.12.2020	31.12.2019	31.12.2020	31.12.2019
Note 11 Due from credit institutions and central banks				
Demand deposits	209,455	153,307	7,145	8,610
Due up to 3 months	20,000	21,000		_
Due from credit institutions and central banks, total	229,455	174,307	7,145	8,610

	C	Group	F	arent
DKK thousand	31.12.2020	31.12.2019	31.12.2020	31.12.2019
Note 11 continued				
By counterparty				
Credit institutions	209,455	153,307	7,145	8,610
Central banks	20,000	21,000		-
By counterparty, total	229,455	174,307	7,145	8,610
Note 12 Loans				
By current maturity				
On demand	4	9	-	-
More than 3 months and up to 1 year	2,378	-	2,378	-
Over 1 year and up to 5 years	7,466	2,398	7,466	2,398
Loans, total	9,848	2,407	9,844	2,398
Note 13 Bonds at fair value				
Listed government bonds	3,489	-	-	-
Other mortgage bonds	224,358	199,928	164	279
Other bonds	4,988	5,483	4,988	5,483
Bonds at fair value, total	232,835	205,412	5,151	5,762
derivatives and securities. Interest rate risk	5,982	1,166	106	162
Note 14 Equities etc. at fair value				
Equities/mutual funds listed in				
Nasdaq OMX Copenhagen A/S	22,800	23,257	15,442	14,233
Equities/mutual funds listed in other stock exchanges	165	176	165	176
Unlisted equities at fair value	106,522	121,548	97,556	118,693
Total equities etc. at fair value	129,487	144,981	113,163	133,101
Note 15 Interests in associated companies				
Total acquisition cost at 1 January	36,473	40,031	36,473	40,031
Additions	208	21,473	208	21,473
Disposals	200	(25,031)	-	(25,031)
Total acquisition cost at 31 December	36,682	36,473	36,682	36,473
_				
Revaluations at 1 January	(8,896)	(12,354)	(8,896)	(12,354)
Profit for the year	(1,739)	(2,145)	(1,739)	(2,145)
Revaluations for the year	-	(7,561)	-	(7,561)
Reversals of revaluations		13,164		13,164
Revaluations at 31 December	(10,635)	(8,896)	(10,635)	(8,896)
Carrying amount at 31 December	26,047	27,577	26,047	27,577
		<u> </u>		•
Carrying amount at 1 January	27,577	27,677	27,577	27,677

	G	Group	Parent	
DKK thousand	31.12.2020	31.12.2019	31.12.2020	31.12.2019
Note 16 Interests in group enterprises				
Total acquisition cost at 1 January	-	-	222,534	209,013
Additions	-	-	10,000	13,521
Disposals			(979)	-
Total acquisition cost at 31 December		-	231,555	222,534
Revaluations at 1 January	-	-	84,589	136,698
Currency translation adjustments	-	-	(1,465)	(577)
Profit for the year	-	-	125,681	113,468
Dividend	-	-	(81,000)	(165,000)
Reversals of revaluations	-	-	859	-
Revaluations at 31 December	-	-	128,664	84,589
Carrying amount at 31 December	-		360,219	307,123
Carrying amount at 1 January		<u>-</u>	307,123	345,711
Note 17 Intangible assets				
Total cost at 1 January	30,760	26,856	4,879	136
Additions	1,478	6,721	1,452	4,743
Disposals	(333)	(2,817)	-	-
Total cost at 31 December	31,905	30,760	6,331	4,879
Amortisation and impairment charges at 1 January	(22,520)	(22,413)	(930)	(124)
Amortisation charges for the year	(3,075)	(2,925)	(1,782)	(807)
Reversals of amortisation charges	333	2,817		-
Amortisation and impairment charges at 31 December	(25,262)	(22,520)	(2,712)	(930)
Carrying amount at 31 December	6,643	8,240	3,619	3,949
Carrying amount at 1 January	8,240	4,443	3,949	12
Note 18 Other tangible assets				
Total cost at 1 January	21,618	19,235	955	955
Currency translation adjustments	25	21	-	-
Additions	969	2,456	8	-
Disposals	(3,209)	(94)	(144)	
Total cost at 31 December	19,402	21,618	820	955
Depreciation and impairment charges at 1 January	(17,456)	(15,604)	(938)	(929)
Currency translation adjustments	(66)	(7)	-	-
Depreciation charges for the year	(1,813)	(1,885)	(10)	(9)
Reversals of depreciation charges	3,017	39	144	-
Depreciation and impairment charges at 31 December	(16,318)	(17,456)	(804)	(938)
Carrying amount at 31 December	3,084	4,161	16	17

	(Group	F	Parent
DKK thousand	31.12.2020	31.12.2019	31.12.2020	31.12.2019
Note 19 Other assets				
Various debtors	48,739	41,468	136	177
Positive fair value of derivatives etc.	588	309	-	-
Interest due and commission	4,852	3,796	456	444
Other assets	1,669	1,562	1,298	1,247
Other assets, total	55,848	47,136	1,891	1,868
'Other assets, total' include accounts				
with group enterprises worth	-	-	132	138

Note 20 Contingent assets

Fondsmæglerselskabet Maj Invest A/S and Maj Invest Equity A/S have made a number of investment management agreements involving payment of a performance-based management fee/carried interest. This means that if a return exceeds an agreed level, the companies will earn a share of such return by way of a performance-based management fee/carried interest. Such fees are typically computed on a quarterly basis and may also fall due for quarterly payment. However, the payment of such fees cannot exceed the fee to which the companies are certain to be entitled.

At 31 December 2020, the performance-based fee/carried interest, to which the company is not yet entitled, amounted to approx. DKK 60 million (at 31 December 2019: DKK 63 million) after provisions.

$\mathbf{B}\mathbf{v}$	current	maturity
DΥ	current	matunity

By current maturity				
Up to 3 months	123,519	86,211	123,519	86,211
Due to credit institutions, total	123,519	86,211	123,519	86,211
Note 22 Deposits				
By current maturity				
Demand deposits	64,681	50,268	-	-
Up to 3 months	1,227	1,430	-	-
Over 3 months and up to 1 year	326	578	-	-
Over 1 year and up to 5 years	8,321	4,849	-	-
Over 5 years	24,933	10,077		-
Deposits, total	99,487	67,202	-	-
By type of deposits				
Demand deposits	64,681	50,268	-	-
Special forms of deposits	34,806	16,934	-	-
Deposits, total	99,487	67,202	-	-

	(Group	P	arent
DKK thousand	31.12.2020	31.12.2019	31.12.2020	31.12.2019
Note 23 Other liabilities				
Various creditors	11,152	27,663	3,479	15,248
Negative fair values of derivatives etc.	123	273	-	-
Accrued interest and commissions	3,179	3,982	39	29
Buyback obligation, own shares	15,000	15,000	15,000	15,000
Other liabilities	41,620	38,874	3,703	2,662
Other liabilities, total	71,074	85,792	22,221	32,940
'Other liabilities, total' include accounts				
with group enterprises worth	-	-	0	50

Note 24 Other provisions

Other provisions concern bonuses relating to performance-based management fees/carried interest recognised in the income statement.

Note 25 Guarantees and contingent liabilities

_				
Guar	antı	nne .	otc.	

Guirantees etc				
Other guarantees	848	890	252	252
Total guarantees etc.	848	890	252	252
Other contingent liabilities:				
Other liabilities (commitment to invest in capital funds)	51,306	64,905	51,135	64,667
Loan commitments	2,962	<u> </u>	2,962	_
Other contingent liabilities, total	54,268	64,905	54,098	64,667

Other binding agreements

Maj Invest Holding A/S has entered into a tenancy agreement for the premises Gammeltorv 18 of which the company pays a share. The $agreement is terminable \ at six\ months' notice\ by\ either\ party.\ The\ landlord\ cannot\ terminate\ the\ tenancy\ before\ 1\ October\ 2021.$

The group has entered into an agreement concerning a securities trading system. This agreement runs until 30 September 2024.

The group has entered into an agreement concerning IT operations. The agreement is terminable at 12 months' notice by either party.

In year one	510	845	-	-
Between one and five years	1,457	2,750		-
Other binding agreements, total	1,968	3,596	<u>-</u>	_

The company is jointly registered concerning VAT and payroll tax payable under the Danish Financial Services Payroll Tax Act with $Fondsmæglerselskabet\ Maj\ Invest\ A/S,\ Maj\ Invest\ Equity\ A/S\ and\ Maj\ Bank\ A/S\ and\ jointly\ liable\ for\ any\ payments\ in\ respect\ thereof.$ The company is also jointly taxable with all group entities residing in Denmark. Being the administration company, we are jointly and severally liable with the other entities in the joint taxation scheme in respect of Danish corporation tax and withholding taxes on dividends, interest income and royalties. For 2020, the jointly taxed entities have a current tax liability of DKK 1,050 thousand (31 December 2019: tax receivable of DKK 3,878 thousand).

		Group	Parent	
DKK thousand	31.12.2020	31.12.2019	31.12.2020	31.12.2019
N. 000 6 1				
Note 26 Own funds	200.044	200,000	200.044	200 000
Shareholders' equity	382,941	368,808	382,941	368,808
Total tier 1 capital before primary deductions	382,941	368,808	382,941	368,808
Primary deductions				
Proposed dividend	(109,050)	(105,415)	(109,050)	(105,415)
Unused limits for own share purchase	(2,777)	(7,444)	(2,777)	(7,444
Intangible assets	(6,643)	(8,240)	(3,619)	(3,949)
Deferred capitalised tax assets	(73)	(76)	-	
Valuation based on prudence	(388)	(378)	(505)	(474)
Total common equity tier 1 capital after primary deducti		247,254	266,990	251,526
Total common equity tier I capital arter primary deduces	201,000	217,201		201,020
Total eligible capital	264,008	247,254	266,990	251,526
	Company	Ownership	Shareholders'	Profi
DKK thousand	activity	interest	equity	after ta
Note 27 Group overview Consolidated subsidiaries Fondsmæglerselskabet Maj Invest A/S,	Asset management	100%	262,713	122,82
Copenhagen	company			
Maj Bank A/S, Copenhagen	Bank	100%	60,256	(3,735
Maj Invest Equity A/S, Copenhagen	Alternative investment fund manager	100%	25,024	6,09
Danish Microfinance Partners Management ApS, Copenhagen	Private equity management	100%	204	1
Management Equity Vietnam I ApS, Copenhagen	Private equity management	100%	440	
Maj Invest Singapore Private Limited, Singapore	Consulting company	100%	39	(196
Maj Invest South America S.A., Lima, Peru	Consulting company	100%	380	3:
MJIC Consultancy Private Limited Mumbai, India	Consulting company	100%	11,164	66
MI (US) GP LLC, Delaware, USA	General partner	100%	-	

Note 27 continued

Shareholders' equity and results are based on the companies' most recently approved annual reports. Shareholders' equity and results of $for eign subsidiaries \ are \ based \ on \ non-audited \ financial \ statements. \ Subsidiaries \ of \ consolidated \ subsidiaries \ are \ not \ included \ in \ the \ group$ overview but their results are included in the results of the consolidated subsidiaries, cf. the Executive Order on Financial Reporting.

For a full group overview, please see the group chart in the management's review on page 12.

		Full-time	Profit	
DKK thousand	Revenue	staff	before tax	Tax
Geographical breakdown of subsidiaries				
Denmark	426,778	92	161,480	(36,296)
Peru	2,859	3	85	(51)
Singapore	1	-	(193)	(3)
India	4,466	4	926	(266)
USA	-	-	-	-

No group enterprises have received subsidies in the financial reporting period.

Note 28 Related parties and ownership

Intra-group transactions

The company has entered into a licensing agreement with Maj Bank A/S on the use of Maj World. The licensing agreement has been entered into a licensing agreement with Maj Bank A/S on the use of Maj World. The licensing agreement has been entered into a licensing agreement with Maj Bank A/S on the use of Maj World. The licensing agreement has been entered into a licensing agreement with Maj Bank A/S on the use of Maj World. The licensing agreement has been entered into a licensing agreement with Maj Bank A/S on the use of Maj World. The licensing agreement has been entered into a licensing agreement with Maj Bank A/S on the use of Maj World. The licensing agreement has been entered into a licensing agreement has bentered into on an arm's-length basis.

 $The company \ has \ entered \ into \ an \ agreement \ on \ administrative \ tasks \ with \ Maj \ Bank \ A/S. \ These \ services \ are \ settled \ on \ a \ cost-covered \ basis.$

The company has entered into an agreement on administrative tasks with Maj Invest Equity A/S and Management Equity Vietnam I ApS on administrative tasks conerning private equity funds. These services are settled on an arm's-length basis.

Other related parties

Related parties include members of the board of directors and executive board and their family members. Related parties also comprise companies in which the persons mentioned above hold significant interests.

The executive board members participate as special limited partners on equal terms with any other special limited partners in one or more private equity funds under the group's management.

In 2020, one of the group companies sold furnishings to a company which is a related party to Jeppe Christiansen. These furnishings were sold on an arm's-length basis.

The executive board, some of the members of the board of directors as well as a family member are clients of Maj Bank A/S. Except for a few fees applicable to the bank's clients, transactions with the above-mentioned group of related parties are made on market terms and in accordance with current business conditions.

The members of the board of directors and the executive board and/or companies that are considered related parties to such directors or executive board members hold shares in Maj Invest Holding A/S. The director Maria Helene Hjorth has bought shares in Maj Invest Holding A/S from Maj Invest Holding A/S. The transaction was made on an arm's-length basis.

The group has not raised any loans, mortgage credits or charges, or any other form of guarantee or security on behalf of any members of the executive board or the board of directors, any related family members of such members, or companies in which such members have significant interests.

In 2020, there were no extraordinary transactions with related parties.

Note 28 continued

Ownership

In compliance with the Danish Companies Act, sections 55 and 56, the following shareholders have been entered in the company's register of shareholders as holding minimum 5 per cent of the company capital or minimum 5 per cent of the voting rights:

Maj Invest Holding A/S, 1457 Copenhagen K JEKC Holding, 1711 Copenhagen V Erik Holm Holding ApS, 2900 Hellerup Henrik Parkhøi, Ellevadsvej 35, 2920 Charlottenlund Lind Invest ApS, 8000 Aarhus C

Note 29 Financial instruments and risks

Objectives and risk policies

The board of directors has provided guidelines in respect of the types of risk that the group may be exposed to. These guidelines include identification, management, control and reporting of risks. The guidelines are supported by a number of routines, and in the subsidiaries Fondsmæglerselskabet Maj Invest A/S, Maj Invest Equity A/S and Maj Bank A/S also by a number of business procedures. Moreover the directors of Fondsmæglerselskabet Maj Invest A/S, Maj Invest Equity A/S and Maj Bank A/S have in addition formulated corporate policies relevant to the companies relating to market risks, liquidity, credit, insurance cover of risks, and operational risks. Together with the corporate policies established by the subsidiaries Fondsmæglerselskabet Maj Invest A/S, Maj Invest Equity A/S and Maj Bank A/S, the guidelines and procedures constitute the group's risk policy. The risk policy includes a decentralised function identifying risks at various levels in the group enabling a current assessment of any consequences as well as ensuring that the group's capital and capital ratio requirements always comply with statutory requirements and identified risks.

To ensure efficient management of the risk policy, we have segregated the function in charge of business and the function responsible for managing and monitoring the various types of risk.

Market and liquidity risks

The group's market risks are related to the activities in Markets in the subsidiary Fondsmæglerselskabet Maj Invest A/S and to the group's shareholders' equity and surplus liquidity investments (treasury).

The directors have set up a general framework in respect of market risks.

The framework for investing consolidated liquidity is wide in areas where the risk is considered small and narrow in less liquid areas of investment and/or investments involving larger credit risks. The framework is used in combination with the positive lists drawn up by the directors as regards approved financial institutions and countries. Exposures outside these positive lists have a higher risk weighting and a lower investment frame than do exposures on the positive lists. This helps reduce the market risks and ensure that we have liquid assets in the form of a large holding of securities that are easily realisable.

Liquidity risks

The group's liquidity must always be sufficient. We have a framework determining the portion of consolidated liquidity that may be placed in fixed-term deposits and the maximum term.

The board of directors of the subsidiaries Fondsmæglerselskabet Maj Invest A/S and Maj Bank A/S have drawn up liquidity plans (contingency and emergency plans) for any liquidity crises.

These liquidity plans may also be applied at group level.

Interest rate risks

Interest rate risks are primarily a result of the investments of consolidated liquidity in the form of exposure in bond markets. The directors have set up a maximum framework in respect of interest rate risks. A very large portion of investments are short-term investments. Interest rate risks are modest compared with shareholders' equity and own funds.

Note 29 continued

Interest rate risks	G	Group		rent
	31.12.2020	31.12.2019	31.12.2020	31.12.2019
Interest rate risks (DKK thousand)	5,836	1,024	(53)	8
In % of year-end shareholders' equity	1.5%	0.3%	(0.0%)	0.0%
In % of year-end own funds	2.2%	0.4%	(0.0%)	0.0%

In the current management and monitoring of interest rate risks, we use a duration model based on the Danish FSA's guidelines.

Equity risks

The framework in respect of equity risks is limited by positions in single equities, types of equities, including mutual funds, and a total limit on equity exposures. A few positions in unlisted equities are included as interests in associates due to the percentage of ownership.

Via separate investment frameworks, the group can also invest in private equity products for which the group acts as investment advisor. This provides investors with a high degree of corporate commitment concerning the products we offer. The group's holdings of interests are seen below.

31.12.2020		Group	In 0/ of		Parent	I 0/ of
	DKK	In % of	In % of	DKK	In % of	In % of
	DKK	year-end	year-end	DKK	year-end	year-end
Equities etc. at fair value	thousand	equity	own funds	thousand	equity	own funds
Mutual fund units in the						
trading portfolio	7,358	1.9%	2.8%	-	-	-
Listed equities outside the						
trading portfolio	15,607	4.1%	5.9%	15,607	4.1%	5.8%
Unlisted equities	41,003	10.7%	15.5%	32,449	8.5%	12.2%
Associated companies	26,047	6.8%	9.9%	26,047	6.8%	9.8%
Holdings in private equity funds	65,521	17.1%	24.8%	65,107	17.0%	24.4%
Total equities etc. at fair value	155,535	40.6%	58.9%	139,210	36.4%	52.1%

31.12.2019		Group			Parent	
Equities etc. at fair value	DKK thousand	In % of year-end equity	In % of year-end own funds	DKK thousand	In % of year-end equity	In % of year-end own funds
Mutual fund units in the						
trading portfolio	9,024	2.4%	3.6%	-	-	-
Listed equities outside the						
trading portfolio	14,409	3.9%	5.8%	14,409	3.9%	5.7%
Unlisted equities	58,167	15.8%	23.5%	55,705	15.1%	22.1%
Associated companies	27,577	7.5%	11.2%	27,577	7.5%	11.0%
Holdings in private equity funds	63,383	17.2%	25.6%	62,988	17.1%	25.0%
Total equities etc. at fair value	172,561	46.8%	69.8%	160,679	43.6%	63.9%

Currency risks

Currency risks relate to liquidity investments in securities and to fees from international clients.

Forward exchange contracts are used for hedging of certain positions.

Note 29 continued

We have a framework for unhedged foreign exchange positions, and a framework for currency positions combined with foreign exchange hedging. This provides an upper limit for currency positions even if risks are hedged.

As a result of the Danish fixed rate policy vis-a-vis the euro, we do not have any framework as regards the euro.

The group's currency risks are limited and shown in the table below.

Currency risks	Group		Pai	rent
	31.12.2020	31.12.2019	31.12.2020	31.12.2019
Currency risks (DKK thousand)*	7,204	11,472	5,503	9,083
In % of year-end shareholders' equity	1.9%	3.1%	1.4%	2.5%
In % of year-end own funds	2.7%	4.6%	2.1%	3.6%

^{*}Change of 2.25% for EUR and 12% for other currencies.

Counterparty risks

The corporate securities brokers (Markets) in Fondsmæglerselskabet Maj Invest A/S trade daily on behalf of our clients and for our own portfolios. Our counterparties are therefore other securities brokers or market participants and/or clients. Transactions in Markets are exclusively spot transactions. Trade in listed derivatives is limited and exclusively for hedging of our own positions. The group has modest counterparty risk on forward exchange contracts used for hedging of certain currency positions.

Maj Bank A/S provides investment advice and facilitates transactions on behalf of its clients. No transactions are made on its own account. Client transactions are settled as commission transactions through a business partner via the client's online banking account. The company has no trading portfolio.

Credit risks

The group's credit risks primarily concern receivables from clients and market and liquidity-related transactions. Credit risks are subject to a framework given by the board of directors. The size of the credit risk framework is lower than the framework allowed by law both as regards individual transactions and the group's overall credit exposure.

The group's clients are institutional investors and wealthy clients and thus financially solid clients. Many clients pay in advance, and clients that do not are regulated by fixed and short intervals. The credit risk in respect of clients is considered insignificant.

The framework for the group's market and liquidity-related transactions is set up so that it is wider where the risk is considered smallest and narrower for less liquid investments and/or investments involving higher credit risk. The directors have drawn up positive lists of approved financial institutions and countries for investment in money and bond markets. The framework is restricted in respect of exposures with financial counterparties that are not on the positive lists.

As part of the group's treasury activities, the group has to a limited extent provided loans for companies. In addition, Maj Bank A/S has to a very limited extent deposit accounts that have been overdrawn due to payment of fees.

Reporting and monitoring of risks

The group's financial positions are recorded in a trading system for activities in Markets in Fondsmæglerselskabet Maj Invest A/S and a standard portfolio system for the own positions not related to the trading activities in Markets.

We have invested substantial resources in computer systems for the management and identification of risks in order to currently monitor and control such risks.

Accounting & Risk Management and Middle Office have online access to the trading system and are able to see transactions and positions in the system. The trading and finance systems are integrated, the latter being responsible for bookkeeping of transactions.

Note 29 continued

Middle Office administers a portfolio management system, which includes transactions and positions in respect of own portfolio activities not associated with Markets.

Control, reconciliation and bookkeeping are made on a day-to-day basis in both computer systems and checked against the company's finance system. Transactions are recorded and reconciled to the settled transactions and the group's custody accounts in external banks and bank accounts.

There are also regular checks of the prices of positions which the group has with external parties such as depository banks, stock exchanges or similar institutions.

 $Based \ on the \ risk \ management \ module \ of \ the \ trading \ system \ and \ with \ drawals \ from \ accounts, \ a \ daily \ report \ is \ present \ present \ from \ accounts, \ a \ daily \ report \ is \ present \ present \ from \ accounts, \ a \ daily \ report \ is \ present \ present \ from \ accounts, \ a \ daily \ report \ is \ present \ prese$ $pared showing \ earnings, positions, risks \ and \ utilisation \ of \ lines \ concerning \ the \ Markets \ activities \ of \ Fondsmæglerselskabet \ Maj \ Invest$ $A/S.\ This\ report\ is\ submitted\ to\ Markets\ and\ the\ executive\ board\ of\ Fondsmæglerselskabet\ Maj\ Invest\ A/S.$

Middle Office delivers currently reconciled data from the portfolio management system to Accounting & Risk Management, which monitors the corporate investment framework.

On the basis of data from the trading system, the portfolio management system and extracts from the finance system, Accounting & Risk Management currently reports to the executive board on the overall market, credit risks and liquidity. Directors receive reports once every three months.

STATEMENTS

STATEMENTS BY MANAGEMENT

The board of directors and the executive board have today considered and approved the annual report for Maj Invest Holding A/S for the period 1 January 2020 - 31 December 2020.

The board of directors and the executive board hereby declare that we are of the opinion that:

- The consolidated financial statements have been prepared in accordance with the Danish Financial Business Act
- The financial statements give a true and fair view of the group's and the parent's assets, liabilities and financial position at 31 December 2020 and of the results of the parent's and the group's activities for the 2020 financial year.
- The management's review includes a fair report of developments in the parent's and the group's activities and financial position and describes the significant risks and any uncertainty factors that may affect the parent or the group.

The annual report will be submitted to the general meeting for approval.

Copenhagen, 2 March 2021	
EXECUTIVE BOARD	
Jeppe Christiansen CEO	Erik Holm Managing Director
Henrik Parkhøi Managing Director	
BOARD OF DIRECTORS	
Tommy Pedersen Chairman	Nils Bernstein

Tomas Munksgard Hoff Søren Krag Jacobsen Anders Møller Olesen

Jørgen Tang-Jensen

Maria Helene Hjorth

INDEPENDENT AUDITOR'S REPORT

To the shareholders of Maj Invest Holding A/S

Opinion

We have audited the consolidated financial statements and the parent company financial statements of Maj Invest Holding A/S for the financial year 1 January – 31 December 2020, which comprise income statement, statement of comprehensive income, balance sheet, statement of changes in equity and notes, including a summary of significant accounting policies, for both the Group and the Parent Company. The consolidated financial statements and the parent company financial statements are prepared in accordance with the Danish Financial Business Act.

In our opinion, the consolidated financial statements and the parent company financial statements give a true and fair view of the financial position of the Group and the Parent Company at 31 December 2020 and of the results of the Group's and the Parent Company's operations for the financial year 1 January – 31 December 2020 in accordance with the Danish Financial Business Act.

Basis for opinion

We conducted our audit in accordance with International Standards on Auditing (ISAs) and additional requirements applicable in Denmark. Our responsibilities under those standards and requirements are further described in the "Auditor's responsibilities for the audit of the consolidated financial statements and the parent company financial statements" (hereinafter collectively referred to as "the financial statements") section of our report. We believe that the audit evidence we have obtained is sufficient and appropriate to provide a basis for our opinion.

Independence

We are independent of the Group in accordance with the International Ethics Standards Board for Accountants' Code of Ethics for Professional Accountants (IESBA Code) and additional requirements applicable in Denmark, and we have fulfilled our other ethical responsibilities in accordance with these rules and requirements.

Management's responsibilities for the financial statements

Management is responsible for the preparation of consolidated financial statements and parent company financial statements that give a true and fair view in accordance with the Danish Financial Business Act and for such internal control as Management determines is necessary to enable the preparation of financial statements that are free from material misstatement, whether due to fraud or error.

In preparing the financial statements, Management is responsible for assessing the Group's and the Parent Company's ability to continue as a going concern, disclosing, as applicable, matters related to going concern and using the going concern basis of accounting in preparing the financial statements unless Management either intends to liquidate the Group or the Parent Company or to cease operations, or has no realistic alternative but to do so.

Auditor's responsibilities for the audit of the financial statements

Our objectives are to obtain reasonable assurance as to whether the financial statements as a whole are free from material misstatement, whether due to fraud or error, and to issue an auditor's report that includes our opinion. Reasonable assurance is a high level of assurance, but is not a guarantee that an audit conducted in accordance with ISAs and additional requirements applicable in Denmark will always detect a material misstatement when it exists. Misstatements can arise from fraud or error and are considered material if, individually or in the aggre-

gate, they could reasonably be expected to influence the economic decisions of users taken on the basis of the financial statements.

As part of an audit conducted in accordance with ISAs and additional requirements applicable in Denmark, we exercise professional judgement and maintain professional scepticism throughout the audit. We also:

- Identify and assess the risks of material misstatement of the financial statements, whether due to fraud or error, design and perform audit procedures responsive to those risks and obtain audit evidence that is sufficient and appropriate to provide a basis for our opinion. The risk of not detecting a material misstatement resulting from fraud is higher than for one resulting from error, as fraud may involve collusion, forgery, intentional omissions, misrepresentations or the override of internal control.
- Obtain an understanding of internal control relevant to the audit in order to design audit procedures that are appropriate in the circumstances, but not for the purpose of expressing an opinion on the effectiveness of the Group's and the Parent Company's internal control.
- Evaluate the appropriateness of accounting policies used and the reasonableness of accounting estimates and related disclosures made by Management.
- Conclude on the appropriateness of Management's use of the going concern basis of accounting in preparing the financial statements and, based on the audit evidence obtained, whether a material uncertainty exists related to events or conditions that may cast significant doubt on the Group's and the Parent Company's ability to continue as a going concern. If we conclude that a material uncertainty exists, we are required to draw attention in our auditor's report to the related disclosures in the financial statements or, if such disclosures are inadequate, to modify our opinion. Our conclusions are based on the audit evidence obtained up to the date of our auditor's report. However, future events or conditions may cause the Group and the Parent Company to cease to continue as a going concern.
- Evaluate the overall presentation, structure and contents of the financial statements, including the note disclosures, and whether the financial statements represent the underlying transactions and events in a manner that gives a true and fair view.
- Obtain sufficient appropriate audit evidence regarding the financial information of the entities or business activities within the Group to express an opinion on the consolidated financial statements. We are responsible for the direction, supervision and performance of the group audit. We remain solely responsible for our audit opinion.

We communicate with those charged with governance regarding, among other matters, the planned scope and timing of the audit and significant audit findings, including any significant deficiencies in internal control that we identify during our audit.

Statement on the Management's review Management is responsible for the Management's review.

Our opinion on the financial statements does not cover the Management's review, and we do not express any form of assurance conclusion thereon.

In connection with our audit of the financial statements, our responsibility is to read the Management's review and, in doing so, consider whether the Management's review is materially inconsistent with the financial statements or our knowledge obtained during the audit, or otherwise appears to be materially misstated.

Moreover, it is our responsibility to consider whether the Management's review provides the information required under the Danish Financial Business Act.

Based on the work we have performed, we conclude that the Management's review is in accordance with the financial statements and has been prepared in accordance with the requirements of the Danish Financial Business Act. We did not identify any material misstatement of the Management's review.

 $Copenhagen, 2\,March\,2021$

EY Godkendt Revisionspartnerselskab CVR no. 30 70 02 28

Lars Rhod Søndergaard State Authorised Public Accountant mne28632 Rasmus Berntsen State Authorised Public Accountant mne35461

